

## **COCOA MARKET REVIEW**

## **JULY 2019**

This review of the cocoa market situation reports on the prices of the nearby futures contracts listed on ICE Futures Europe (London) and ICE Futures U.S. (New York) during the month of July 2019. It aims to highlight key insights on expected market developments and the effect of the exchange rates on the US-denominated prices.

**Chart I** shows the development of the nearby futures prices on the London and New York markets at the London closing time. Both prices are expressed in US dollars. **Chart II** depicts the change in the ICCO daily price index and the US dollar index in July. By comparing these two developments, one can disentangle the impact of the US dollar exchange rate on the development of the US dollar-denominated ICCO daily price index. Finally, **Chart III** illustrates monthly averages of cocoa butter and powder prices in Europe and the United States since January 2019.

Chart I: Prices of the nearby futures contract on the London (ICE Futures Europe) and New York (ICE Futures U.S.) markets in US\$ per tonne July 2019

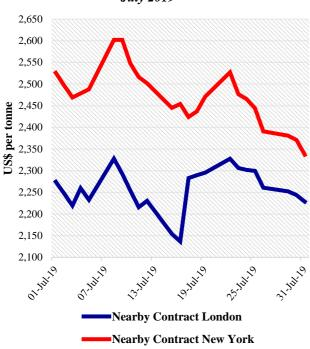
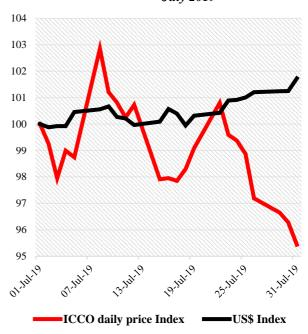


Chart II: ICCO daily price index and U.S. dollar index July 2019



**Note:** The *US dollar index* is a measure of the value of the United States dollar relative to a basket of six major foreign currencies.

## **Price movements**

During July, the nearby cocoa futures contract prices tumbled on both London and New York markets (**Chart I**). This bearish trend was generally an implication of the unfading ample supplies of cocoa beans from Côte d'Ivoire. Thus, as compared to their levels recorded during the first trading day of the month, prices waned by 2% from US\$2,274 to US\$2,229 per tonne in London while in New York, they abated by 7% from US\$2,526 to US\$2,337 per tonne by the end of July.

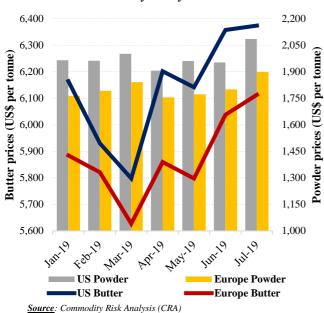
The evolution of the nearby cocoa futures contract prices followed four dominant sequences on both the London and New York markets during the month under review. In the course of the period 1-8 July, uncertainties on cocoa bean supplies stemmed from talks between the two top cocoa producers and the cocoa industry's main players about the minimum floor price led to a slight boost in prices. Hence, they merely increased by 2% from US\$2,274 to US\$2,328 per tonne and by 3% from US\$2,526 to US\$2,602 per tonne, in London and New York respectively. Thereafter, prices halted from their ascent during the period 8-16 July on both sides of the Atlantic in response to lower grindings data for Europe, the world's largest cocoa market. Over this timeframe, prices dwindled by 8% from US\$2,328 to US\$2,137 per tonne in London and by 6% from US\$2,602 to US\$2,454 per tonne in New York. During the period 16 to 22 July, the increasing demand for cocoa in Asia and North America as mirrored in grindings data issued by their respective regional cocoa associations fueled cocoa prices. Futures

prices thus firmed by 9% from US\$2,137 to US\$2,328 per tonne and 3% from US\$2,454 to US\$2,527 per tonne in London and New York respectively. From 22 July until the end of month, massive supplies of cocoa seen at Côte d'Ivoire main ports contributed to wear off the preceding upward trend in prices and the first position of cocoa futures contracts traded lower on both markets throughout the end of July. In London, prices ebbed by 4% from US\$2,328 to US\$2,229 per tonne, whereas in New York they were slashed by 8% from US\$2,527 to US\$2,337 per tonne.

The US dollar index gained 2% whilst the ICCO daily price index sunk by 5% over the analysis period. Subsequently, 2% of the deterioration seen in cocoa prices is due to the appreciation of the US dollar and the remaining 3% could be attributed to market fundamentals and other factors (**Chart II**).

Chart III: Monthly averages of cocoa butter and powder prices in Europe and the United States

January – July 2019



As portrayed in **Chart III**, since the start of 2019, cocoa butter and powder have traded higher in the United States compared to Europe. Butter prices increased by 3% from US\$6,164 to US\$6,374 per tonne in the United States, while in Europe these prices gained 4%, moving from US\$5,885 to US\$6,113 per tonne.

With regards to cocoa powder, in comparison to the levels reached at the start of the current year, prices strengthened by 6% from US\$1,965 to US\$2,085 per tonne in the United States. At the same time in Europe, powder prices were reinvigorated by 8% from US\$1,764 to US\$1,899 per tonne.

Furthermore, since the start of the 2019 calendar year, the monthly average for the front-month cocoa futures contract prices improved in both London and New York. Futures contract prices increased by 5% from US\$2,153 to US\$2,258 in London, while in New York they expanded by 7%, moving from US\$2,303 to US\$2,472 per tonne.

## Cocoa supply and demand situation

Despite the contraction observed in port cocoa arrivals data posted during the last week of July, cocoa production for the current season in **Côte d'Ivoire** is heading towards a record performance. Indeed, as at 5 August 2019, cumulative cocoa arrivals at Ivorian ports, since the start of the season, was established at 2.138 million tonnes, up by 8% from the 1.972 million tonnes reached during the same period of the previous season. Additionally, between the start of the mid-crop on 1 April and 5 August 2019, cocoa beans at Ivorian ports hit 536,000 tonnes, up from the 472,000 tonnes recorded during the same period last year.

In **Ghana**, the 2018/19 cocoa production is being severely harmed by the *Cocoa Swollen Shoot Virus Disease* (CSSVD) and production for upcoming crops could also be negatively affected. As at 29 July 2019, the Ghanaian Government reported that since the beginning of the current crop year, 794,841 tonnes of cocoa beans were produced in the country. This represents a 12% drop from the 900,000 tonnes forecast at the start of the ongoing cocoa season.

On the demand side, a bullish stance was seen in the 2019 second quarter grindings figures for Asia and North America while in Europe, demand for cocoa diminished. Indeed, the *European Cocoa Association* (ECA) declared data showed a year-on-year decrease of 3.2% to 344,890 tonnes in grindings. By contrast, the *Cocoa Association of Asia* (CAA) announced an increase of 16.28% to 215,574 tonnes year-on-year. In the same vein, processing activities strengthened in North America during the second quarter of 2019 according to the *National Confectioners' Association* (NCA) which reported a 3.71% increase to 123,731 tonnes of cocoa beans grinded.





